

## Development of an Agile Platform for Aerospace Applications Leveraging Open-Source Tools



Michael Ripperger Matt Robinson







#### Overview

- SwRI Introduction
- SwRI Robotics & ROS-Industrial
- Approaches to Automation
- Scan and Plan
- Automation for Aerospace
- A5 Program
- Results and Challenges
- Future Work
- Relevance
- Questions





#### SwRI: Deep Sea to Deep Space





New Horizons, Pluto

Southwest Research Institute Characteristics

- Est. 1947
- San Antonio, Texas, USA
- Independent, Not for profit
- Applied RDT&E Services
- Natural Science and Eng.
- FY 2019 Revenue: \$674M







#### SwRI & Advanced Robotics in Manufacturing





Featuring COMPOSITES MANUFACTURING

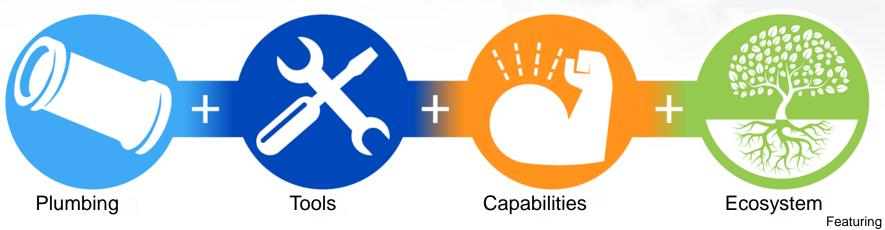




#### A Disruption in Software for Automation

- **ROS** Robot Operating System
  - Open Source
  - Established to prevent re-inventing the wheel
  - Maintained by Open Robotics
  - Reusable Software Components
  - >1,000,000 user downloads/mo

# **EROS**





#### What is ROS-I?



Featuring COMPOSITES MANUFACTURING





#### **Technical Vision Supported by Industry**



Featuring COMPOSITES MANUFACTURING





#### Automation for Aerospace

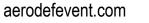
#### • Why?

- Improved human safety
- Improved quality for manufacturing processes
- Improved productivity
- Cost reduction
- Challenges
  - Large-scale components or assembled
    aircraft
  - Purpose-built automation is too expensive
  - High mix, low volume
  - · Limited CAD and as-built model data











#### **Continue to Evolve Automation**



- Enables real-time adjustment to as-built condition
- Eliminates manual programming operator just specifies tasks
- Enables process feedback and adaption via automated inspection
- "Smart" Automation

- Increased agility able to do new things quickly
- Improved autonomy
- Intelligence that is adaptable
- Adjust in real-time to changing and/or perceived changes to the operational condition





#### A5 Program







- Funded by Air Force Research Laboratory (AFRL)
- Team
  - National Center for Defense Manufacturing and Machining (prime)
  - Boeing
  - Southwest Research Institute
  - Robins AFB (end-user, technology champion)
- Key goals
  - Take the automation to the part
  - No a-priori knowledge about the part or environment necessary
  - No need for expert robot programmers
  - Easily reconfigurable for new manufacturing processes





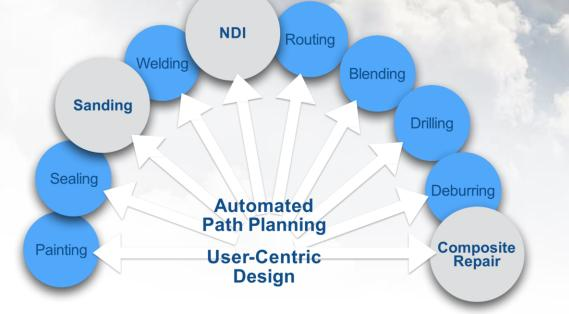






#### A5 Program

- Targeted towards aircraft sustainment
  - Platforms: C17, F15
- Tasks
  - Robotic system development
  - Development and demonstration of closedloop sanding
  - Development of X-ray inspection and demonstration on in-service aircraft
  - Development and demonstration of third manufacturing process
  - Process improvement
  - Technology transfer to integrator








#### A5 Hardware

- Vetex mobile platform
  - Stability outriggers
- Yaskawa manipulator
  - 4m reach, 120kg payload
- Gudel rail
- 23' (L) x 7.5' (W) x 12.5' (H)
- 22,500 lbs.
- Sensors
  - Wrist-mounted 3D sensor and color camera
  - Articulated LiDAR scanners with color cameras
  - Safety LiDAR scanners and bumper switches
- Operator HMI







## A5 Software



- Built on ROS
- Leverages many open-source tools
  - Surface reconstruction
  - Automated tool path planning
  - Automated collision-free motion planning
  - Communication to equipment, sensors, and robot
- Runs on a standard industrial PC
- Released as open-source\*
  - <u>https://github.com/orgs/a5-robotics</u>
  - \*Currently available only to ROS-Industrial Consortium members



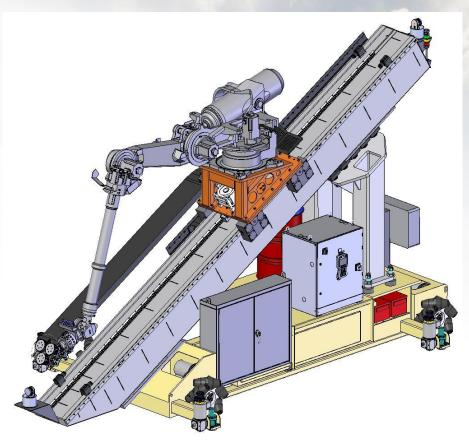






#### **A5 System Operations**

- Mobile Mode
- Scanning Mode
- Process Planning Mode
- Execution Mode

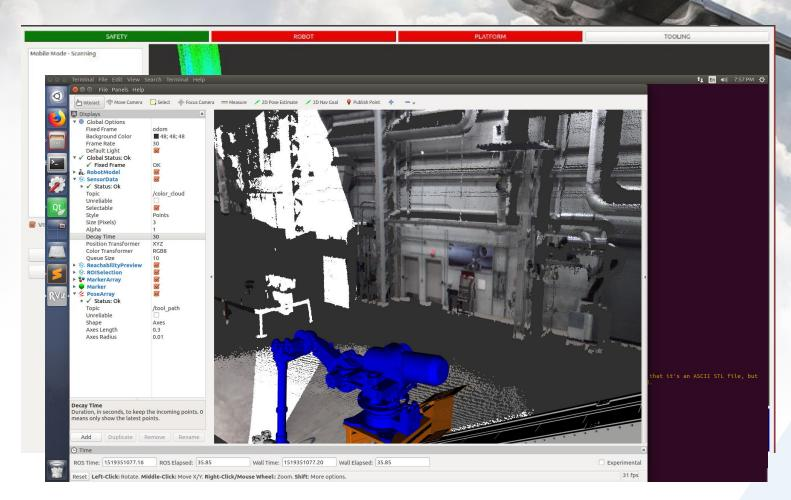






#### Mobile Mode

- Operator manually positions
  platform
- Visual reachability feedback
  from GUI
- Collection of coarse data for environment representation
- Colorized point cloud data
- Turn point cloud scan into collision object
- Extend outriggers for
- process stability aerodefevent.com

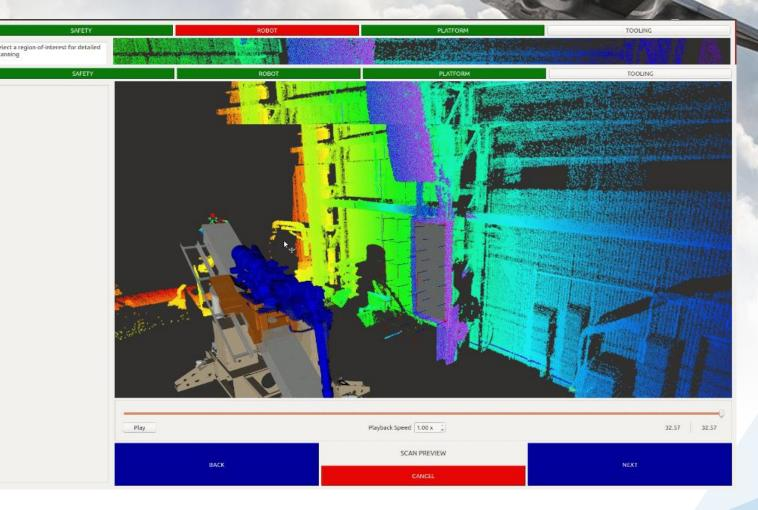






#### **Scanning Mode**

- Interactive robot instruction using GUI
- Surface reconstruction
- Automated tool path planning
- Automated motion planning
- Trajectory preview and operator approval
- Collection of higher accuracy data using wrist-mounted 3D sensor
- Surface reconstruction
- Collision environment update
  aerodefevent.com

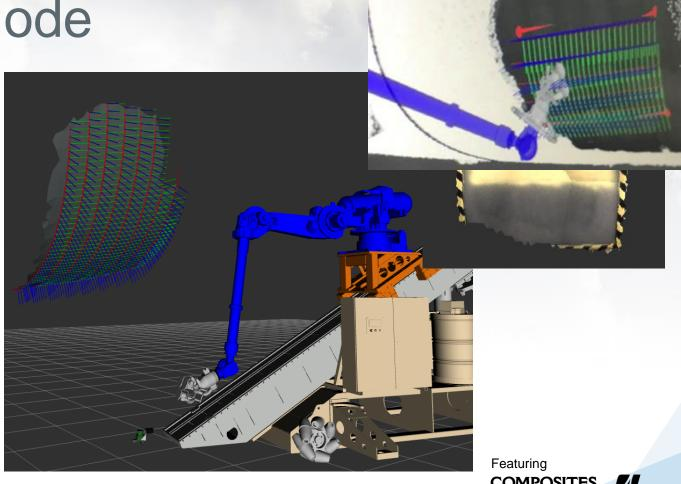






#### **Process Planning Mode**

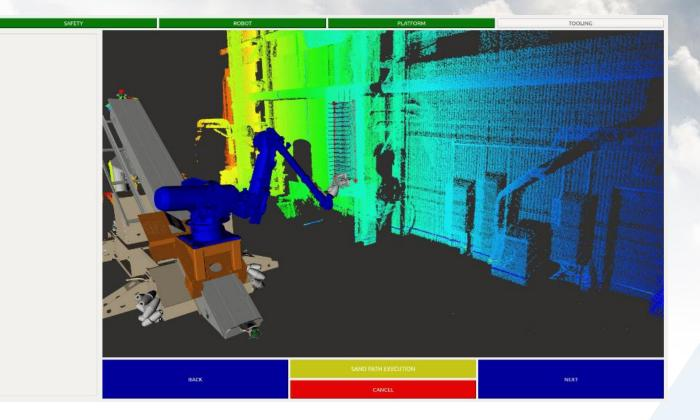
- Interactive robot instruction
  - Colorized mesh
  - Selection cursor is tool model
- Operator specifies key process parameters
  - Feeds, speeds, offsets, pressure, force, etc.
- Automated tool path planning
- Automated motion planning
- Trajectory preview and operator approval





#### **Execution Mode**

- Robot performs specified process
- Collection of process data
- Communication with tool and auxiliary equipment
- Process feedback to operator








#### Results











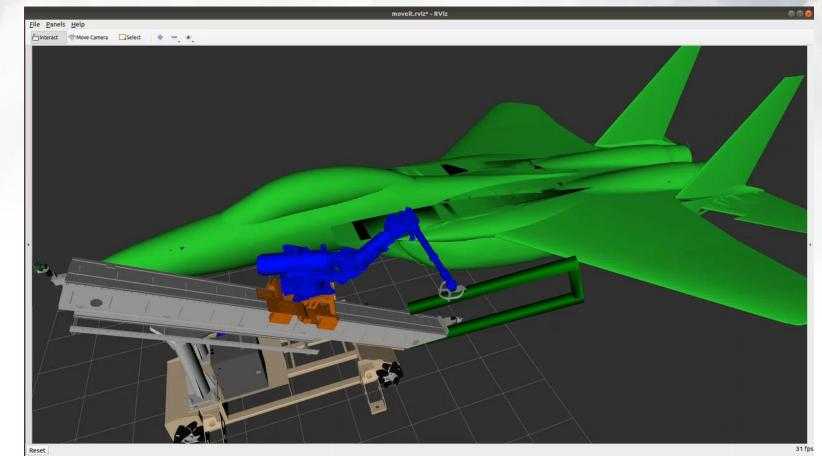
#### Results

- A5 Phase II (on-going)
  - X-ray NDI for F-15 inlet duct inspection
  - Updating to facilitate new process and workflow
  - Adding new capabilities
    - Constrained motion planning
    - CAD model alignment to sensor data
    - Support for new motion planners/frameworks





#### A5 – X Ray Inspection



Featuring COMPOSITES MANUFACTURING





#### **Extensibility Results**

- Leveraged A5 software as platform for paint applications
  - ARM Institute
    - <u>https://arminstitute.org/project-highlight-mobile-autonomous-</u> coating-application-for-aircraft-sustainment/
    - <u>https://arminstitute.org/project-highlight-autonomous-coating-with-</u> realtime-control-and-inspection/
- Demonstrated adaptability to new hardware
- Improved existing tools and developed new capabilities





#### **Extensibility Results**



Featuring COMPOSITES MANUFACTURING





#### **Future Work**

- Continue additional phases of A5 program
  - X-Ray NDI Physical Demonstration
  - Process Improvement & Solution Hardening
  - Technology transfer
- Leveraging A5 software framework for other applications
- Integration of new tools for surface reconstruction, tool path planning, and motion planning





#### Challenges

- Develop trust that the robot will behave "sanely" around valuable aircraft
- Surface reconstruction
- Operator Usability
- Wide-area sensor package calibration
- Cable management
- Production hardening
  - Overall processing time
  - Error logging/recovery





#### Conclusions

- Feasible agile automation strategy for aerospace applications
  - Take the automation to the part
  - No a-priori knowledge about the part or environment necessary
  - Can utilize CAD data
- No need for expert robot programmers
- Easily reconfigurable for new manufacturing processes
- Easily adaptable for different robot configurations
- Open-source software can be effectively leveraged for industrial applications





### **Questions?**

